

SPECIFICATIONS

GVWR (Gross Vehicle Weight Rating) is the maximum permissible weight of the unit when fully loaded. It includes all weights, inclusive of all fluids, occupants, cargo, optional equipment and accessories. For safety and product performance do NOT exceed the GVWR. GCWR (Gross Combined Weight Rating) is the maximum permissible loaded weight of your

GCWR (Gross Combined Weight Rating) is the maximum permissible loaded weight of your motor home and any towed trailer or towed vehicle. Actual GCWR of this vehicle may be limited by the sum of the GVWR and the installed hitch receiver maximum capacity rating; see hitch rating label for detail.

GAWR (Gross Axle Weight Rating) is the maximum permissible weight, including cargo, fluids, optional equipment and accessories that can be safely supported by each axle.

UWW (Unloaded Vehicle Weight)* is the typical weight of the unit as manufactured at the factory. It includes all weight at the unit's axle(s), including full fuel, all fluids and LP Gas. The UVW does not include cargo, fresh potable water, additional optional equipment or dealer installed accessories.

*Estimated Average based on standard build optional equipment.

CCC (Cargo Carrying Capacity)** is the amount of weight available for fresh potable water, cargo, passengers, additional optional equipment and accessories. CCC is equal to GWR minus UW. Available CCC should accommodate fresh potable water (8.3 lbs per gallon). Before filling the fresh water tank, empty the black and gray tanks to provide for more cargo capacity.

** Estimated average based on standard build optional equipment

Each Forest River RV is weighed at the manufacturing facility prior to shipping. A label identifying the unloaded vehicle weight of the actual unit and the cargo carrying capacity is applied to every Forest River RV prior to leaving our facilities.

The load capacity of your unit is designated by weight, not by volume, so you cannot necessarily use all available space when loading your unit.

Actual towing capacity is dependent upon your particular loading and towing circumstances, which includes the GWNR, GAWR and GCWR as well as adequate trailer brakes. Please refer to the Operator's Manual of your vehicle for further towing information.

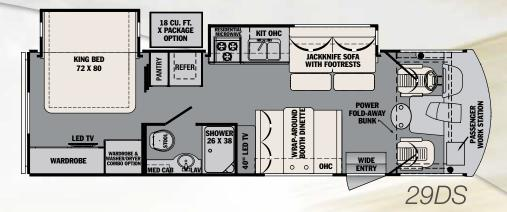
| | 29DS | 30DS | 32DS |
|-----------------------|-------------|-------------|-------------|
| Chassis | Ford | Ford | Ford |
| Engine | V-10 | V-10 | V-10 |
| Horsepower | 320 HP | 320 HP | 320 HP |
| Torque | 460 ft-lbs | 460 ft-lbs | 460 ft-lbs |
| Wheelbase | 190" | 190" | 228" |
| Fuel Capacity | 80 gal | 80 gal | 80 gal |
| Tire Size | 245/70R19.5 | 245/70R19.5 | 245/70R19.5 |
| GVWR | 18,000 lbs | 18,000 lbs | 20,500 lbs |
| GCWR | 23,000 lbs | 23,000 lbs | 26,000 lbs |
| GAWR Front | 7,000 lbs | 7,000 lbs | 7,500 lbs |
| GAWR Rear | 12,000 lbs | 12,000 lbs | 13,500 lbs |
| Exterior Storage | 115 cu ft | 112 cu ft | 116 cu ft |
| Safety Belts | 6 | 8 | 8 |
| LP Tank | 24.5 gal | 24.5 gal | 24.5 gal |
| Water Heater | 6 gal | 6 gal | 6 gal |
| Furnace | 35,000 BTU | 35,000 BTU | 35,000 BTU |
| Fresh Water | 50 gal | 50 gal | 50 gal |
| Grey Tank | 42 gal | 42 gal | 42 gal |
| Black Tank | 42 gal | 42 gal | 42 gal |
| Length | 30' 9" | 31'8" | 33'11" |
| Exterior Width | 99.5" | 99.5" | 99.5" |
| Exterior Height w/A/C | 12'3" | 12' 3" | 12' 5" |
| Interior Width | 95.5" | 95.5" | 95.5" |
| Interior Height | 82" | 82" | 82" |
| Awning Length | 20' | 16' | 12' |
| | | | |

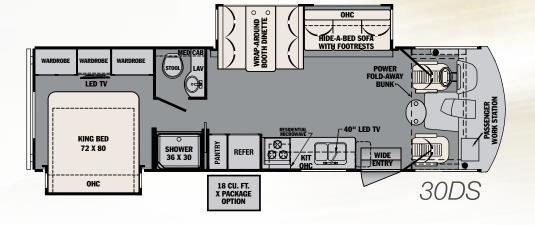
ZODC

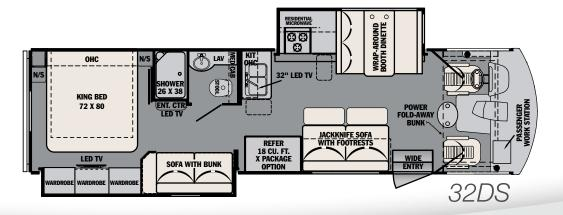
7200



Cross Over Motorhome







FEATURES, STANDARDS & OPTIONS

Construction & Exterior

White Diamond Pearl Gel-Coat Sidewalls w/ Graphics One Piece Fiberglass Roof Fiberglass Front Cap Bi Hi/Lo Headlights LED Turn Signals Side-swing Front Grill w/ Mesh Bug Shield Lower Fog Lights w/ LED Accents Color Side and Rear Camera Package "SUPER STORAGE" Rear Cargo Compartment Rotocast Storage Boxes w/ Drains Rear Roof Ladder Encased Power Patio Awning w/ LED Light Slideout Room Awning(s) Rubber Tread Entry Steps **Outside Shower** Electric Entrance Step Rubberized Entry Assist Handle Vacuum Bonded Construction Steel Front Cockpit Cage Hydraulic 4-Point Leveling Jacks Outside Entertainment Center w/ TV and Marine-Grade Speakers Quick Connect Exterior LP Fitting

Chassis & Cockpit

Molded ABS Automotive Dash w/ Laptop Console and 110V Outlet Power Front Sun Shade Ultra Leather Driver/Passenger Seating w/ Double Stitching Low Profile Cockpit Engine Cover Pioneer Dash Entertainment System w/ AM/FM/CD/DVD/Bluetooth/Backup Color Monitor/USB and Sound Selector (Mirror Link Navigation Available with Most Smart Phones) 5,000 lb. Tow Hitch w/ 7-Way Plug Automotive Style Bonded One Piece Windshield w/ Backlit Logo Power Heated Exterior Mirrors Driver/Passenger LED Map Lights Diamond Plate Rubber Floor Covering (driver area)

Interior

Entry Assist Handle Power Front Fold-Away Overhead Bunk w/ Ladder 40" LED TV (29DS, 30DS) 32" LED TV (32DS) KING Jack™ Digital TV Antenna w/ Mount and Built-in Signal Meter Radius Interior Ceiling Shaw Residential Vinyl Flooring Brushed Nickel Hardware and Plumbing Fixtures Ultra Leather Sofa w/ Dual Footrests (Hide-a-Bed 30DS only) Ultra Leather Wrap Around Dinette Booth w/ Comfort Cushions Heavy Duty Full Extension Drawer Guides Night Shades Throughout LED Lighting Throughout

Galley

Double Door 6 cu. ft. Gas/Electric
Refrigerator
3-Burner Cooktop w/ Oven and Flush Mount
Stove Cover
Flip-up Countertop Extension (30DS, 32DS)
Residential Microwave Oven
Large Double Bowl Stainless Steel Sink
and Faucet
Custom Countertops
Trash Can Storage Area Below Sink
12 Volt Charging Station

Bedroom & Bathroom

72" x 80" Residential King Bed Bedroom Wardrobe Toilet with Foot Flush Stainless Steel Lavatory Sink and Fixture Brushed Nickel Framed Glass Shower Washer Dryer Combo Prep (29DS)

Safety & Convenience

Extra Wide Entry Door w/ Deadbolt Lock Forest River Command Center

Carbon Monoxide and LP Detectors Smoke Alarm Fire Extinguisher

Electrical & Plumbing

4.0 KW Onan Generator (N/A 32DS)
High Output Quiet Air Command™ Ducted
Roof A/C w/ Chill Construction
and Heat Pump
2 Deep Cycle House Batteries
Battery Disconnect Switch
Emergency Start Switch
Shore Power Electrical Cord
w/ Storage Compartment
6 Gallon Gas/Electric Water Heater
Arctic Pack System (Heated Holding Tanks)
Black Water Tank Flush
35,000 BTU Furnace

Decor

Oakley Seal Pebble

Cabinetry

Raised Panel FR3 Custom Wood Cherry

Options

X Package (mandatory on 32DS) 50 Amp Service 5.5 KW Onan Generator 2nd A/C 18 cu. ft. Gas/Electric Refrigerator

YOUR FR3 DEALER

CUSTOMER SATISFACTION



www.Forest River Buy Local.com

For more information visit www.forestriverinc.com/fr3

Forest River, Inc. FR3 Division 902 County Road 1 Elkhart, IN 46515 (574) 367.3285







Learn More

Scan this barcode using a QR Reader on your smart phone to learn more about Forest River.



A Berkshire Hathaway company.

All information contained in this brochure is believed to be accurate at the time of publication. However, during the model year, it may be necessary to make revisions and Forest River, Inc., reserves the right to make all such changes without notice, including prices, colors, materials, equipment and specifications as well as the addition of new models and the discontinuance of models shown in this brochure. Therefore, please consult with your Forest River, Inc., dealer and confirm the existence of any materials, design or specifications that are material to your purchase decision. 12/17

©2017 FR3